

(An Enterprise Fund of the City of St. Louis, Missouri)

Basic Financial Statements and Other Information

June 30, 2021

(With Independent Auditors' Report Thereon)

WATER DIVISION OF THE CITY OF ST. LOUIS, MISSOURI (An Enterprise Fund of the City of St. Louis, Missouri)

Table of Contents

	Page
Independent Auditors' Report	1
Management's Discussion and Analysis – Unaudited	3
Basic Financial Statements:	
Balance Sheet	13
Statement of Revenues, Expenses, and Changes in Fund Net Position	15
Statement of Cash Flows	16
Notes to Basic Financial Statements	18
Other Information – Unaudited	
Schedule 1 – Detailed Schedule of Certain Operating Expenses (Unaudited)	36
Schedule 2 – Schedule of Costs for Howard Bend Water Sales (Unaudited)	38



KPMG LLP Suite 900 10 South Broadway St. Louis, MO 63102-1761

Independent Auditors' Report

The Honorable Mayor and Members of The Board of Aldermen of the City of St. Louis, Missouri:

Report on the Financial Statements

We have audited the accompanying financial statements of the Water Division of the City of St. Louis, Missouri, an enterprise fund of the City of St. Louis, Missouri, as of and for the year ended June 30, 2021, and the related notes to the financial statements, which collectively comprise the Water Division of the City of St. Louis Missouri's basic financial statements as listed in the table of contents.

Management's Responsibility for the Basic Financial Statements

Management is responsible for the preparation and fair presentation of these financial statements in accordance with U.S. generally accepted accounting principles; this includes the design, implementation, and maintenance of internal control relevant to the preparation and fair presentation of financial statements that are free from material misstatement, whether due to fraud or error.

Auditors' Responsibility

Our responsibility is to express an opinion on these financial statements based on our audit. We conducted our audit in accordance with auditing standards generally accepted in the United States of America and the standards applicable to financial audits contained in *Government Auditing Standards*, issued by the Comptroller General of the United States. Those standards require that we plan and perform the audit to obtain reasonable assurance about whether the financial statements are free from material misstatement.

An audit involves performing procedures to obtain audit evidence about the amounts and disclosures in the financial statements. The procedures selected depend on the auditors' judgment, including the assessment of the risks of material misstatement of the financial statements, whether due to fraud or error. In making those risk assessments, the auditor considers internal control relevant to the entity's preparation and fair presentation of the financial statements in order to design audit procedures that are appropriate in the circumstances, but not for the purpose of expressing an opinion on the effectiveness of the entity's internal control. Accordingly, we express no such opinion. An audit also includes evaluating the appropriateness of accounting policies used and the reasonableness of significant accounting estimates made by management, as well as evaluating the overall presentation of the financial statements.

We believe that the audit evidence we have obtained is sufficient and appropriate to provide a basis for our audit opinion.

Opinion

In our opinion, the financial statements referred to above present fairly, in all material respects, the respective financial position of the Water Division of the City of St. Louis, Missouri as of June 30, 2021, and the changes in financial position and its cash flows thereof for the year then ended in accordance with U.S. generally accepted accounting principles.



Emphasis of Matter

As discussed in note 1, the basic financial statements of the Water Division of the City of St. Louis, Missouri present only the financial position and changes in financial position, and cash flows of the Water Division of the City of St. Louis, Missouri, an enterprise fund of the City of St. Louis, Missouri, and do not purport to, and do not, present fairly the financial position of the City of St. Louis, Missouri, as of June 30, 2021, the changes in its financial position, or, where applicable, its cash flows for the year then ended, in conformity with U.S. generally accepted accounting principles. Our opinion is not modified with respect to this matter.

Other Matters

Required Supplementary Information

U.S. generally accepted accounting principles require that the Management's Discussion and Analysis on pages 3 through 12 be presented to supplement the basic financial statements. Such information, although not a part of the basic financial statements, is required by the Governmental Accounting Standards Board who considers it to be an essential part of financial reporting for placing the basic financial statements in an appropriate operational, economic, or historical context. We have applied certain limited procedures to the required supplementary information in accordance with auditing standards generally accepted in the United States of America, which consisted of inquiries of management about the methods of preparing the information and comparing the information for consistency with management's responses to our inquiries, the basic financial statements, and other knowledge we obtained during our audit of the basic financial statements. We do not express an opinion or provide any assurance on the information because the limited procedures do not provide us with sufficient evidence to express an opinion or provide any assurance.

Other Information

Our audit was conducted for the purpose of forming an opinion on the financial statements that collectively comprise the Water Division of the City of St. Louis, Missouri's basic financial statements. The other information in Schedules 1 and 2 are presented for purposes of additional analysis and are not a required part of the basic financial statements. The other information in Schedules 1 and 2 has not been subjected to the auditing procedures applied in the audit of the basic financial statements, and accordingly, we do not express an opinion or provide any assurance on them.

Other Reporting Required by Government Auditing Standards

In accordance with *Government Auditing Standards*, we have also issued our report dated November 30, 2021, on our consideration of the Water Division of the City of St. Louis, Missouri's internal control over financial reporting and on our tests of its compliance with certain provisions of laws, regulations, contracts, and grant agreements and other matters. The purpose of that report is solely to describe the scope of our testing of internal control over financial reporting and compliance and the results of that testing, and not to provide an opinion on the effectiveness of the Water Division of the City of St. Louis, Missouri's internal control over financial reporting or on compliance. That report is an integral part of an audit performed in accordance with *Government Auditing Standards* in considering the Water Division of the City of St. Louis, Missouri's internal control over financial reporting and compliance.



St. Louis, Missouri November 30, 2021

(An Enterprise Fund of the City of St. Louis, Missouri)

Management's Discussion and Analysis - Unaudited

June 30, 2021

This section presents Management's Discussion and Analysis (MD&A) of the financial condition and activities of the Water Division of the City of St. Louis, Missouri (Water Division) for the City of St. Louis, Missouri (the City) as of and for the fiscal year ended June 30, 2021. This information should be read in conjunction with the financial statements that follow this section. All dollar amounts are in thousands.

Overview and Financial Highlights

The Water Division is an enterprise fund of the City. As such, its revenues are dedicated to the completion of its mission to provide the finest quality water and customer service at reasonable prices to the residents, businesses, and industry within the City, as well as to its wholesale customers.

The retail water billing system is split between flat rate and metered customers. Most residential customers (80,555) are billed quarterly on a flat rate basis. This flat rate system comprises charges for water-using devices such as toilets, bathtubs, showers, the number of rooms in the building, and a charge for outside water use. All businesses, industries, and some residential customers are charged on the metered rate structure. This is a declining block rate structure composed of a quantity charge and a readiness-to-serve charge that is tied to the meter size. Metered users (12,717) are read and billed quarterly.

At fiscal year-end, the Water Division supplied wholesale water to other water districts/political subdivisions through four separate contracts: one in St. Louis county and three in St. Charles county.

- The Water Division pumped 40.2 billion gallons of treated water in fiscal year 2021. This represents a 1.7% decrease from fiscal year 2020.
- Usage by metered customers decreased by 133 million gallons or 1.3% during fiscal year 2021 and metered revenue decreased by \$120 or 1%.
- The number of flat rate customers in fiscal year 2021 increased by \$535, or 0.7%, and flat rate revenue increased by \$162 or 1%.
- Wholesale water revenue decreased by \$185, or 5%, during fiscal year 2021.
- Other revenue decreased by \$213, or 7%, during fiscal year 2021.
- Operating expenses increased by \$4,866, or 10%, during fiscal year 2021.
- Operating income decreased by \$5,222, or 163%, during fiscal year 2021.
- The overall change in net position for fiscal year 2021 was (\$4,431), a decrease of \$7,370, or 251%, compared to fiscal year 2020.

Overview of the Financial Statements

The MD&A section of this report is an overview of the basic financial statements presented herein. Supplementary or reformatted information is presented to better describe the financial condition and performance of the water system. The Water Division's financial statements are prepared on an accrual basis in accordance with U.S. generally accepted accounting principles set forth by the Governmental Accounting Standards Board (GASB). The Water Division is an enterprise fund of the City. As such, the Water Division relies entirely on the funds the City generates which are dedicated to the Water Division's operations.

(An Enterprise Fund of the City of St. Louis, Missouri)

Management's Discussion and Analysis - Unaudited

June 30, 2021

Revenues are recognized when earned and expenses are recognized when incurred. Capitalized assets (excluding land) are depreciated over their useful lives. Through the City, the Water Division has authority to issue revenue bonds secured by the revenues of the water system.

The basic financial statements include a balance sheet; a statement of revenues, expenses, and changes in fund net position; a statement of cash flows; and notes to the basic financial statements. The balance sheet provides information regarding the type and amount of resources and obligations at year-end. The statement of revenues, expenses, and changes in fund net position reflects the results of the water system's operations during the year as well as how net position changed over the year. The statement of cash flows presents changes in cash and cash equivalents that resulted from operating, financing, or investing activities.

The notes to the basic financial statements contain important information including required disclosures and other information essential for a complete understanding of the financial data presented in the various statements.

Net Position

This table is a summary of the Water Division's net position as of June 30, 2021 and 2020:

		2021	2020	Dollar change	Percentage change
Assets:					
Other assets	\$	57,048	60,092	(3,044)	(5)%
Capital assets		167,782	165,728	2,054	1
Deferred outflow of resources		5,338	2,966	2,372	80
Total assets and deferred outflow					
of resources	\$	230,168	228,786	1,382	1 %
Liabilities:					
Long-term liabilities	\$	26,634	23,600	3,034	13 %
Other liabilities		19,870	16,549	3,321	20
Deferred inflow of resources	_	209	751	(542)	(72)
Total liabilities and deferred inflow					
of resources	\$_	46,713	40,900	5,813	14 %
Net position:					
Net investment in capital assets	\$	161,036	158,534	2,502	2 %
Restricted for debt service		1,031	1,029	2	—
Unrestricted		21,388	28,323	(6,935)	(24)
Total net position	\$_	183,455	187,886	(4,431)	(2)%

(An Enterprise Fund of the City of St. Louis, Missouri)

Management's Discussion and Analysis - Unaudited

June 30, 2021

Other assets decreased by \$3,044, or 5%, while capital assets increased by \$2,054, or 1%. During fiscal year 2021, the trend continued in spending of ordinance funds and capital projects for system improvements and purchase of motor vehicles and construction equipment.

An increase in long-term liabilities of \$3,034, or 13%, is mostly due to an increases in net pension liability of \$3,540, or 31% and customer deposits of \$226, or 14%. Offsetting these increases are the water revenue bonds payable decrease of 7% due to a principal payment of \$458 and a decrease in sick leave liability of \$179 or 16%. At June 30, 2021, the net pension liability is \$15,115.

Deferred outflow of resources increased by \$2,372 or 80%, while deferred inflow of resources decreased by \$542 or 72%.

The preceding table shows that 87.8% of Water Division net position in fiscal year 2021 are invested in capital assets such as land, buildings, reservoirs, basins, transmission and distribution mains, and equipment, less the related debt outstanding used to acquire those capital assets. These capital assets are used to provide water service to all customers of the Water Division. These capital assets were either cash financed, contributed capital, or acquired through the issuance of revenue bonds.

Summary of Revenues, Expenses, and Changes in Fund Net Position

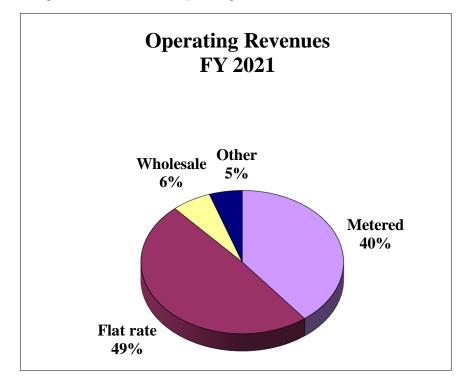
The Water Division's revenues, expenses, and changes in fund net position for the fiscal years ended June 30, 2021 and 2020, are summarized as follows:

	 2021	2020	Dollar change	Percentage change
Operating revenues Operating expenses	\$ 51,545 (53,572)	51,901 (48,706)	(356) (4,866)	(1)% 10
Operating income (loss)	(2,027)	3,195	(5,222)	(163)
Nonoperating revenues, net	 543	918	(375)	(41)
Income (loss) before capital contributions and transfers	(1,484)	4,113	(5,597)	(136)
Capital contributions Transfers in Transfers out	 13 (2,960)	1,963 	(1,963) 13 177	(100) 100 (6)
Increase (decrease) in net position	\$ (4,431)	2,939	(7,370)	(251)%
Net position, end of year	\$ 183,455	187,886	(4,431)	(2)%

(An Enterprise Fund of the City of St. Louis, Missouri) Management's Discussion and Analysis – Unaudited June 30, 2021

Revenues

The chart below depicts the four sources of operating revenue for the Water Division for fiscal year 2021 and each source's percentage contribution to total operating revenues:



(An Enterprise Fund of the City of St. Louis, Missouri)

Management's Discussion and Analysis - Unaudited

June 30, 2021

The table below summarizes the sources of total revenues (operating and nonoperating) for the Water Division for fiscal years 2021 and 2020. This comparison details the change in dollars and percent between the two fiscal years by component revenue source.

	 2021	2020	Dollar change	Percentage change
Operating revenues:				
Metered	\$ 20,336	20,456	(120)	(1)%
Flat rate	25,240	25,078	162	1
Wholesale	3,256	3,441	(185)	(5)
Other	 2,713	2,926	(213)	(7)
Total operating revenues	 51,545	51,901	(356)	(1)
Nonoperating revenues:				
Investment earnings, net	173	785	(612)	(78)
Miscellaneous, net	 701	428	273	64
Total nonoperating				
revenues	 874	1,213	(339)	(28)
Total revenues	\$ 52,419	53,114	(695)	(1)%
Capital contributions Transfers in from other funds of the	\$ —	1,963	(1,963)	(100)%
City of St. Louis, Missouri	13	_	13	100 %

Metered water revenue decreased by \$120, or 1% while flat rate revenue increased by \$162, or 1%. Although the number of metered customers increased by 180 accounts, or 1.4%, consumption went down by 133 million gallons, or 1.3%. Flat rate customers increased by 535 accounts, or 0.7%.

Wholesale revenue decreased by \$185, or 5%. Although the total consumption decreased by 16%, the impact is reduced due to a higher rate of 11% being charged in the second half of fiscal year 2021 compared to fiscal year 2020.

Other revenues decreased by \$213 or 7%, compared to fiscal year 2020 as completed reimbursable projects decreased in fiscal year 2021.

Investment earnings, net decreased by \$612, or 78%, as the decrease in interest rates continued all throughout fiscal year 2021.

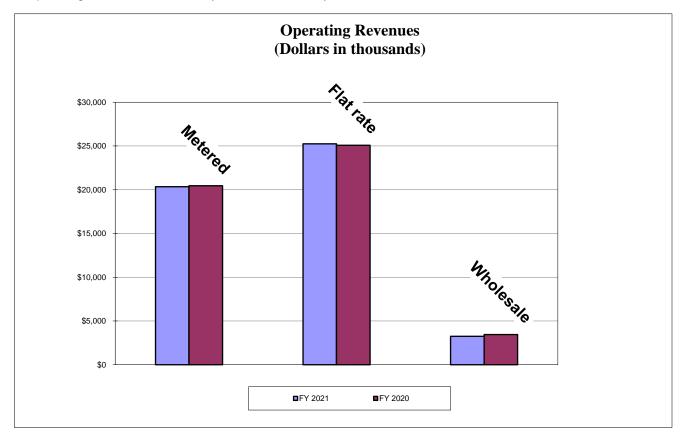
Miscellaneous revenues, net increased by \$273, or 64%, due to an increase in revenues on miscellaneous sales and fees.

(An Enterprise Fund of the City of St. Louis, Missouri)

Management's Discussion and Analysis - Unaudited

June 30, 2021

The chart below graphically displays the changes in the metered, flat rate, and wholesale revenue components of operating revenues from fiscal year 2020 to fiscal year 2021.



(An Enterprise Fund of the City of St. Louis, Missouri)

Management's Discussion and Analysis - Unaudited

June 30, 2021

Expenses

The table below summarizes the Water Division's expenses for fiscal years 2021 and 2020:

			Dollar	Percentage
	 2021	2020	change	change
Operating expenses:				
Supply and purification	\$ 15,767	14,690	1,077	7 %
Transmission and distribution	11,675	9,916	1,759	18
Power and pumping	8,411	8,069	342	4
Depreciation (not allocated to				
other operating expenses)	6,095	5,791	304	5
Administrative and general	5,870	4,877	993	20
Interfund service used	2,614	2,194	420	19
Customer accounting	1,647	1,684	(37)	(2)
Cost of service line maintenance	554	553	1	—
Collector of Revenue's fee, net	916	901	15	2
Cost of community service	 23	31	(8)	(26)
Total operating expenses	 53,572	48,706	4,866	10
Nonoperating expenses: Interest expense on long-term				
obligations	274	269	5	2
Loss on disposal of capital assets	 57	26	31	119
Total nonoperating expenses	 331	295	36	12
Total expenses	\$ 53,903	49,001	4,902	10 %
Transfers to City of St. Louis, Missouri	\$ 2,960	3,137	(177)	(6)%

Total operating expenses increased by \$4,866, or 10%, in fiscal 2021 compared to fiscal year 2020. Personnel services increased by \$774, or \$5%, in fiscal year 2021 compared to fiscal year 2020. Other factors that affected the personnel services are an increase in pension expense of \$438, or 28%.

Supply and purification increased by \$1,077 or 7%. Although pumping decreased by 0.7 billion gallons in fiscal year 2021, chemical costs increased by \$1,200, or 19%, due to water source condition in fiscal year 2021 which required higher volume utilization of chemicals. Additionally, increases in chemical prices, which happened mostly during the second half of the fiscal year, contributed to the increase in chemical costs. Salaries, wages and benefits increased by \$309, or 8%. Other Services decreased by \$270, or 12%; support services decreased by \$82, or 5%; and materials and supplies decreased by \$80, or 16%.

Transmission and distribution expenses increased by \$1,759, or 18%. This increase is due to a decrease in transfers out of completed projects to capital assets or billable to customers by \$1,370, or 22%. As a result, materials and supplies decreased by \$270, or 8%. Salaries, wages and benefits increased by \$260, or 3%.

(An Enterprise Fund of the City of St. Louis, Missouri)

Management's Discussion and Analysis - Unaudited

June 30, 2021

Support services, other services, and depreciation increased by \$313, or 9%; \$22, or 4%; and 64, or 8%, respectively.

Power and pumping increased by \$342, or 4%. This is mostly due to an increase in other services of \$841, or 183%, which are mostly electrical and HVAC contractual services. Salaries, wages and benefits increased by \$115, or 6%. Support services, purchased power, and materials and supplies decreased by \$482, or 23%; \$37, or 1%; and \$102, or 41%, respectively.

Administrative and general expenses increased by \$993, or 20%. The increase is mostly due to an accrual of probable pending litigations of \$1,519. Salaries, wages and benefits increased by \$79, or 5%. Offsetting these increases are decreases in support services of \$54, or 27%, materials and supplies of \$94, or 46%, and bad debts expense of \$450, or 22%.

Interfund services used increased by \$420, or 19%. Payments to PFPC to workers' compensation expenses and IBNR plus reserve increased by \$183, or 25%. Workers' compensation costs are managed by the Public Facilities Protection Corporation (PFPC), an internal service-fund of the City of St. Louis, Missouri. The Water Division reimburses PFPC for these paid claims on a cost-reimbursement basis. Reimbursement to the City for services it provides to the Water Division through cost allocation increased by \$147, or 14%. Services provided by the Street Department increased by \$49, or 45%, while equipment repair services increased by \$41, or 18%.

Customer accounting expenses decreased by \$37, or 2%, mostly due to decreases in support services of \$47, or 13%; other services of \$5, or 8%; and depreciation expense \$6, or 14%. Offsetting these decreases are increases in salaries, wages and benefits of \$10, or 1%, and materials and supplies of \$11, or 24%.

Service line maintenance costs remained about the same in fiscal year 2021 and fiscal year 2020.

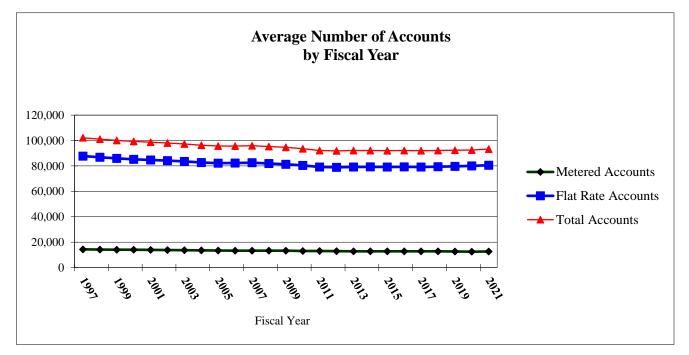
The Collector of Revenue's fee increased by \$15, or 2%.

General Trends and Significant Events

Ordinance 68694 authorized a 12% across-the-board water rate increase that became effective July 1, 2010. There has been no rate adjustment since then. This increase, coupled with continuing cost containment efforts, has helped ensure that the net revenues test required by the Indenture of Trust for fiscal year 2021 was properly met.

(An Enterprise Fund of the City of St. Louis, Missouri) Management's Discussion and Analysis – Unaudited June 30, 2021

The chart below depicts the number of flat rate and metered accounts over the last 24 years.



Rate Covenant

Article VII of the Fourth Supplemental Indenture of Trust dated November 1, 2013 sets forth covenants applicable for the Series 2013 Water Revenue Refunding Bonds (Series 2013 Bonds). One of the covenants is that the City will enforce charges for services as provided in Section 810C.(b) of the original Indenture of Trust dated April 1, 1994 which requires that as long as bonds remain outstanding and unpaid, the City will adopt or continue in effect water rates sufficient to produce net revenues for the next succeeding fiscal year at least equal to one hundred ten percent (110%) of the amount of the principal and interest coming due on all bonds during the next succeeding fiscal year. Additionally, if the City has not adjusted water rates within a 24 month period since the last adjustment, the City shall engage a consulting engineer to perform a water rate study for the purpose of determining net revenues for the next succeeding two year period. If the study indicates that a rate adjustment is necessary to comply with the rate covenants, the City agrees to make the necessary action to comply with the rate covenants. A water rate study was completed in October 2021.

Capital Assets and Long-Term Debt

Total capital assets being depreciated increased by \$5,863, or 2%, from fiscal year 2020 to fiscal year 2021. The increase mostly reflects completed improvement projects to pumping and purification equipment and building and structures of \$1,234. Additional net capital spending of \$4,440 on water mains, lines, and accessories throughout the water distribution system also contributed to the increase. Capital assets also increased by \$178 due to purchases of replacement motor vehicles, construction and maintenance equipment.

(An Enterprise Fund of the City of St. Louis, Missouri)

Management's Discussion and Analysis - Unaudited

June 30, 2021

During fiscal year 2014, and pursuant to authority granted in Ordinance 69504, the City authorized the Water Revenue Refunding Bonds (State of Missouri-Direct Loan Program) Series 2013, in an aggregate principal amount to not exceed \$9,500. This drawdown loan is used to fund projects associated with the extension, improvement, purchase, acquisition, construction, and enlargement of the City's Waterworks System. The revenue bonds mature annually through fiscal year 2034 with a fixed rate of 1.56%. The final drawdown was completed in fiscal year 2017.

Requests for Additional Information

The financial information presented in this document is intended to provide a general overview of the Water Division's finances. Any questions regarding the information provided in this report should be addressed to the Finance Office, City of St. Louis Water Division, 1640 South Kingshighway, St. Louis, Missouri 63110.

(An Enterprise Fund of the City of St. Louis, Missouri)

Balance Sheet

June 30, 2021

(In thousands)

Assets and Deferred Outflow of Resources

Current assets:	
Cash and cash equivalents:	
Restricted	\$ 1,138
Unrestricted	3,298
Investments-unrestricted	37,476
Accounts receivable, net	3,028
Unbilled water revenue	3,789
Unbilled revenue-other services	141
Supplies and materials	2,898
Other receivable	8
Due from City of St. Louis, Missouri	 662
Total current assets	 52,438
Noncurrent assets:	
Cash and cash equivalents:	
Restricted	2,585
Capital assets, net:	
Nondepreciable	6,512
Depreciable	161,270
Intangible assets, net	 2,025
Total noncurrent assets	172,392
Deferred outflow of resources – pension	 5,338
Total assets and deferred outflow of resources	\$ 230,168

(An Enterprise Fund of the City of St. Louis, Missouri)

Balance Sheet

June 30, 2021

(In thousands)

Liabilities, Deferred Inflow of Resources, and Net Position

Current liabilities: Payable from unrestricted assets: Accounts and wages payable Other accrued liabilities Unearned revenue Due to City of St. Louis, Missouri	\$	5,374 2,949 2,764 8,227
Total current liabilities payable from unrestricted assets		19,314
Payable from restricted assets: Current maturities of water revenue bonds payable Accrued interest payable		458 98
Total current liabilities payable from restricted assets		556
Total current liabilities		19,870
Noncurrent liabilities: Water revenue bonds payable Customer deposits – payable from restricted assets Net pension liability Other liability due to the City of St. Louis, Missouri Sick leave liability		6,288 1,835 15,115 2,445 951
Total noncurrent liabilities		26,634
Deferred inflow of resources – pension		209
Total liabilities and deferred inflow of resources	_	46,713
Net position: Net investment in capital assets Restricted for debt service Unrestricted		161,036 1,031 21,388
Total net position		183,455
Total liabilities, deferred inflow of resources, and net position	\$	230,168

See accompanying notes to basic financial statements.

(An Enterprise Fund of the City of St. Louis, Missouri)

Statement of Revenues, Expenses, and Changes in Fund Net Position

Year ended June 30, 2021

(In thousands)

Total operating revenues51,545Operating expenses:15,767Supply and purification15,767Transmission and distribution11,675Power and pumping8,411Depreciation (not allocated to other operating expenses)6,095Administrative and general5,870Interfund services used2,614Customer accounting1,647Cost of service line maintenance554Collector of Revenue's fee, net916Cost of community service23Total operating expenses53,572Operating income (loss)(2,027)Nonoperating revenues (expenses):173Investment earnings, net173Interest expense on long-term obligations(274)Miscellaneous, net543Income (loss) before transfers(1,484)Transfers in from other funds of the City of St. Louis, Missouri13Transfers to the City of St. Louis, Missouri13Transfers to the City of St. Louis, Missouri13Total net position(4,431)Total net position, beginning of year187,886Total net position, end of year183,455	Operating revenues: Metered Flat rate Wholesale Other	\$ 20,336 25,240 3,256 2,713
Supply and purification15,767Transmission and distribution11,675Power and pumping8,411Depreciation (not allocated to other operating expenses)6,095Administrative and general5,870Interfund services used2,614Customer accounting1,647Cost of service line maintenance554Collector of Revenue's fee, net916Cost of community service23Total operating expenses53,572Operating income (loss)(2,027)Nonoperating revenues (expenses):173Interest expense on long-term obligations(274)Miscellaneous, net543Loss on disposal of capital assets(57)Total nonoperating revenues, net543Income (loss) before transfers(1,484)Transfers in from other funds of the City of St. Louis, Missouri13Transfers to the City of St. Louis, Missouri(2,907)Decrease in net position(4,431)Total net position, beginning of year187,886	Total operating revenues	 51,545
Operating income (loss)(2,027)Nonoperating revenues (expenses): Investment earnings, net Interest expense on long-term obligations Miscellaneous, net Loss on disposal of capital assets173 (274) 701 (57)Total nonoperating revenues, net543 (57)Income (loss) before transfers(1,484)Transfers in from other funds of the City of St. Louis, Missouri Transfers to the City of St. Louis, Missouri13 (2,960) (2,960)Total transfers(2,947) (2,947)Decrease in net position(4,431)Total net position, beginning of year187,886	Supply and purification Transmission and distribution Power and pumping Depreciation (not allocated to other operating expenses) Administrative and general Interfund services used Customer accounting Cost of service line maintenance Collector of Revenue's fee, net	11,675 8,411 6,095 5,870 2,614 1,647 554 916
Nonoperating revenues (expenses):173Investment earnings, net173Interest expense on long-term obligations(274)Miscellaneous, net701Loss on disposal of capital assets(57)Total nonoperating revenues, net543Income (loss) before transfers(1,484)Transfers in from other funds of the City of St. Louis, Missouri13Transfers to the City of St. Louis, Missouri(2,960)Total transfers(2,947)Decrease in net position(4,431)Total net position, beginning of year187,886	Total operating expenses	 53,572
Investment earnings, net173Interest expense on long-term obligations(274)Miscellaneous, net701Loss on disposal of capital assets(57)Total nonoperating revenues, net543Income (loss) before transfers(1,484)Transfers in from other funds of the City of St. Louis, Missouri13Transfers to the City of St. Louis, Missouri(2,960)Total transfers(2,947)Decrease in net position(4,431)Total net position, beginning of year187,886	Operating income (loss)	 (2,027)
Income (loss) before transfers(1,484)Transfers in from other funds of the City of St. Louis, Missouri13Transfers to the City of St. Louis, Missouri(2,960)Total transfers(2,947)Decrease in net position(4,431)Total net position, beginning of year187,886	Investment earnings, net Interest expense on long-term obligations Miscellaneous, net	 (274) 701
Transfers in from other funds of the City of St. Louis, Missouri13Transfers to the City of St. Louis, Missouri(2,960)Total transfers(2,947)Decrease in net position(4,431)Total net position, beginning of year187,886	Total nonoperating revenues, net	 543
Transfers to the City of St. Louis, Missouri(2,960)Total transfers(2,947)Decrease in net position(4,431)Total net position, beginning of year187,886	Income (loss) before transfers	 (1,484)
Decrease in net position(4,431)Total net position, beginning of year187,886	•	
Total net position, beginning of year 187,886	Total transfers	 (2,947)
	Decrease in net position	(4,431)
Total net position, end of year \$ 183,455	Total net position, beginning of year	 187,886
	Total net position, end of year	\$ 183,455

See accompanying notes to basic financial statements.

(An Enterprise Fund of the City of St. Louis, Missouri)

Statement of Cash Flows

Year ended June 30, 2021

(In thousands)

Cash flows from operating activities: Receipts from customers and users Payments to suppliers of goods and services Payments to employees Payments for interfund services used	\$ 50,173 (21,260) (16,999) 233
Net cash provided by operating activities	 12,147
Cash flows from noncapital financing activities: Interest and principal paid on share of bond pension liability Transfers to other funds of the City of St. Louis, Missouri	 (256) (2,784)
Net cash used in noncapital financial activities	 (3,040)
Cash flows from capital and related financing activities: Acquisition and construction of capital assets Acquisition and purchase of intangible assets Interest paid on water revenue bonds Principal paid on water revenue bonds Other capital and financing activities	(9,219) (14) (107) (448) 699
Net cash used in capital and related financing activities	 (9,089)
Cash flows from investing activities: Purchase of investments Proceeds from sales and maturities of investments Interest income on cash and investments	 (65,669) 47,653 260
Net cash provided by investing activities	 (17,756)
Net decrease in cash and cash equivalents	\$ (17,738)
Cash and cash equivalents at beginning of year: Unrestricted Restricted	\$ 21,596 3,163 24,759
Cash and cash equivalents at end of year:	 <u> </u>
Unrestricted Restricted	\$ 3,298 3,723
	\$ 7,021

(An Enterprise Fund of the City of St. Louis, Missouri)

Statement of Cash Flows

Year ended June 30, 2021

(In thousands)

Reconciliation of operating income to net cash provided by operating activities: Operating loss	\$	(2,027)
Adjustments to reconcile operating income to net cash provided by operating		
activities:		
Depreciation		7,109
Amortization		281
Changes in assets and liabilities:		
Accounts receivable, net		(381)
Unbilled revenue		(121)
Supplies and materials		448
Accounts and wages payable		438
Other accrued liabilities		1,374
Unearned revenue		506
Due to/from City of St. Louis, Missouri		3,763
Customer deposits		226
Net pension liability		626
Pension bond liability		(95)
Total adjustments		14,174
Net cash provided by operating activities	\$	12,147
Supplemental disclosures of noncash activities:		
Loss on disposal of capital assets	\$	57
Unrealized appreciation on investments	Ŧ	11

See accompanying notes to basic financial statements.

(An Enterprise Fund of the City of St. Louis, Missouri)

Notes to the Basic Financial Statements

June 30, 2021

(In thousands)

(1) Summary of Significant Accounting Policies

(a) Reporting Entity

The basic financial statements include only the Water Division of the City of St. Louis, Missouri (the Water Division). The Water Division represents a separate enterprise fund of the City of St. Louis, Missouri (the City), and therefore, the basic financial statements of the Water Division are not intended to present the financial position, changes in financial position, and cash flows of the City as a whole in conformity with U.S. generally accepted accounting principles.

(b) Basis of Accounting

Governmental enterprise funds are used to account for operations of governmental entities that are financed and operated in a manner similar to private business enterprises, where the intent of the governing body is that costs (expenses, including depreciation) of providing goods and services to the general public on a continuing basis be financed or recovered primarily through user charges.

The Water Division prepares its basic financial statements in accordance with U.S. generally accepted accounting principles for governmental enterprise funds that are similar to those for commercial enterprises. Accordingly, the economic resources measurement focus and accrual basis of accounting are used, whereby expenses are recorded when incurred and revenues when earned. Unbilled water revenues are accrued based on estimated billings for service provided through the end of the current fiscal year. In reporting its financial activity, the Water Division applies all applicable Governmental Accounting Standards Board (GASB) pronouncements.

Enterprise funds distinguish operating revenues and expenses from nonoperating items. Operating revenues and expenses generally result from providing services and producing and delivering goods in connection with an enterprise fund's ongoing operations. The principal operating revenues of the Water Division are charges to customers for water service. Operating expenses include the cost of services, administrative expenses, and depreciation. All revenues and expenses not meeting this definition are reported as nonoperating revenues and expenses.

(c) Accounts Receivable, Net

Accounts receivable at June 30, 2021, consist of \$9,608 due from metered and flat rate customers and \$1,097 due from other customers. Such amounts are recorded net of an allowance for uncollectible accounts of \$7,677.

(d) Unbilled Water Revenue

The Water Division records the estimated amount of accrued, but unbilled, water revenue. This is a result of the Water Division billing its metered customers after the three-month billing cycle of water usage. At June 30, 2021, unbilled water revenue amounted to \$3,789.

(e) Supplies and Materials

Supplies and materials are valued using a moving average cost.

(An Enterprise Fund of the City of St. Louis, Missouri)

Notes to the Basic Financial Statements

June 30, 2021

(In thousands)

(f) Capital Assets, Net

Capital assets were originally recorded in the accounts in 1958 and were based on an engineering study of the historical cost of properties constructed by employees of the Water Division. Accumulated depreciation, at the date the assets were recorded, was established after a review by a consulting firm.

Additions to capital assets subsequent to 1958 are recorded at historical cost. Provisions for depreciation of the capital assets are computed on a straight-line basis over the estimated useful lives of the assets and are charged to operating expenses. The estimated useful lives of depreciable assets are as follows:

	Years
Buildings and structures	44–55
Pumping equipment	28–44
Hydrants, transmission mains, and lines	50–100
Meters	33
Other equipment	5–25

Net interest costs on funds borrowed to finance the construction are capitalized and depreciated over the life of the related asset.

(g) Intangible Assets, Net

Intangible assets consist of software development costs and a valve assessment project. These assets are amortized on the straight-line method over five years and ten years, respectively.

(h) Accounts and Wages Payable

Accounts and wages payable at June 30, 2021, comprises \$2,500 of accrued salaries and benefits and \$2,874 due to vendors and contractors.

(i) Other Accrued Liabilities

Other accrued liabilities at June 30, 2021, primarily consists of pending litigation as described in note 9.

(j) Vacation and Sick Leave Benefits

Under the terms of the City's personnel policy, employees of the City are granted vacation and sick leave. The vacation liability reflects the amounts attributable to employee services already rendered and are cumulative. The vacation liability totaled \$1,877 as of June 30, 2021, and is included in accounts and wages payable.

Employees who have unused sick leave balances may, at retirement, elect to receive payment for one-half of the sick leave balance. As an estimate of the portion of sick leave that will result in termination payments, a liability has been recorded on the accompanying basic financial statements and represents one-half of the accumulated sick leave balances for those employees who will be

(An Enterprise Fund of the City of St. Louis, Missouri)

Notes to the Basic Financial Statements

June 30, 2021

(In thousands)

eligible to retire within five years. The sick leave liability totaled \$951 of June 30, 2021, and is classified as a noncurrent liability.

(k) Unearned Revenue

The Water Division recognizes revenue associated with a service line maintenance surcharge in the period the related costs are incurred. Accordingly, the Water Division recognized surcharge revenue of \$554 during the year ended June 30, 2021, which is reported within other operating revenues. Unearned service line maintenance revenue amounted to \$1,257 at June 30, 2021.

The Water Division maintains a restricted cash account for amounts collected for service line maintenance. Interest earned is recorded in this cash account and the account balance is restricted solely for service line maintenance.

The Water Division records unearned revenue for amounts billed but not yet earned. This is the result of the Water Division billing its flat rate customers in advance of actual water usage. Revenue billed but not yet earned amounted to \$1,507 at June 30, 2021.

(I) Customer Deposits

The Water Division requires that metered customers deposit an amount approximately equal to an estimated billing for one cycle. These deposits are refunded to the customer, along with accrued interest on the deposits, when certain criteria have been met. The Water Division also holds deposits for construction-related work that are applied against the billing for work performed.

(m) Net Position

Net position is displayed in three components as follows:

(i) Net Investment in Capital Assets

This consists of capital assets, net of accumulated depreciation, less the outstanding balances of any bonds, notes, or other borrowings that are attributable to the acquisition and construction of those assets.

(ii) Restricted

This consists of net position that is legally restricted by outside parties or by law through constitutional provisions or enabling legislation. Net position restricted by statutory restrictions represents tax and other revenue sources that are required by statute to be expended only for specific purpose or purposes.

(An Enterprise Fund of the City of St. Louis, Missouri)

Notes to the Basic Financial Statements

June 30, 2021

(In thousands)

(iii) Unrestricted

This consists of net position that does not meet the definition of "restricted" or "net investment in capital assets." Included within unrestricted assets are the following components, which have been approved by City ordinance:

- (a) Construction Funds City ordinances provide that amounts appropriated from the Water Contingent Account shall be held in the Construction Fund from which they shall be disbursed for the purposes contemplated in these ordinances. The balance of this fund as of June 30, 2021, is \$2,774, which funds are designated for capital projects and have been approved by City ordinances.
- (b) Customer Deposits City ordinances provide that amounts paid by customers as deposits on metered water accounts and construction be held until such time as they are returned to customers in the form of cash or as a credit on the applicable customer's water bill. The balance of customer deposits as of June 30, 2021, is \$1,835.
- (c) Service Line Maintenance City ordinances provide that the Water Division collects a \$3.00 (in whole dollars) per quarter surcharge from flat rate and metered residential customers having six or less dwelling units. These funds are deposited in the Service Line Maintenance Account. This account, including interest earned, is used to pay for the repair of certain portions of the water lines for these customers. The balance of service line maintenance fund as of June 30, 2021, is \$857.

(n) Statement of Cash Flows

For purposes of the statement of cash flows, cash and cash equivalents are defined as all highly liquid investments with a maturity of 3 months or less when purchased.

(o) Use of Estimates

The preparation of financial statements in conformity with U.S. generally accepted accounting principles requires the Water Division to make estimates and assumptions that affect the reported amounts of assets and liabilities at fiscal year-end and revenues and expenses during the reporting period. Actual results could differ from those estimates.

(2) Cash and Investments

The Water Division applies the provisions of GASB Statement No. 72 for fair value measurements of financial assets and financial liabilities and for fair value measurements of nonfinancial items that are recognized or disclosed at fair value in the financial statements on a recurring basis. GASB Statement No. 72 establishes a fair value hierarchy that prioritizes the inputs to valuation techniques used to measure fair value. The hierarchy gives the highest priority to unadjusted quoted prices in active markets for identical assets or liabilities (Level 1 measurements) and the lowest priority to measurements involving

(An Enterprise Fund of the City of St. Louis, Missouri)

Notes to the Basic Financial Statements

June 30, 2021

(In thousands)

significant unobservable inputs (Level 3 measurements). The three levels of the fair value hierarchy are as follows:

- Level 1 inputs are quoted prices (unadjusted) in active markets for identical assets that the Water Division has the ability to access at the measurement date. The Water Division had no Level 1 investments as of June 30, 2021.
- Level 2 inputs are observable inputs other than Level 1 prices such as quoted prices for similar assets or liabilities, quoted prices in markets that are not active, or other inputs that are observable or can be corroborated by observable market data for substantially the full term of the assets or liabilities. Level 2 investments consist of certificates of deposit and MOSIP Liquid Series investments.
- Level 3 inputs are significant unobservable inputs for the asset. The Water Division had no Level 3 investments as of June 30, 2021.

The following table presents assets that are measured at fair value on a recurring basis at June 30, 2021:	
Queted prices	

	_	Total	in active markets for identical assets (Level 1)	Significant other observable inputs (Level 2)	Significant unobservable inputs (Level 3)
Assets: Certificates of deposit	\$	29,434		29,434	
MOSIP Liquid Series	φ	29,434 8,042		8,042	_
Total	\$_	37,476		37,476	

Investments are recorded at fair value, which is determined by quoted market prices using other observable inputs at year-end as reported by the investment custodian.

Purchases and sales of investments are recorded on a trade date basis.

The Water Division deposits all cash with the Office of the Treasurer of the City, which maintains all banking relationships for the Water Division.

(An Enterprise Fund of the City of St. Louis, Missouri)

Notes to the Basic Financial Statements

June 30, 2021

(In thousands)

As of June 30, 2021, the Water Division had the following cash, cash equivalents, and investments:

Certificates of deposit	\$ 29,434
MOSIP Liquid Series	 8,042
Total investments	37,476
Money market deposit accounts	3,414
Cash deposits	 3,607
Total cash, cash equivalents,	
and investments	\$ 44,497

State statutes and City investment policies authorize the deposit of funds in financial institutions. For City funds, investments may be made in obligations of the U.S. government or any agency or instrumentality thereof, bonds of the State of Missouri or any city within the state with a population of 400,000 inhabitants or more, or time certificates of deposit. In addition, the City may enter into repurchase agreements maturing and becoming payable within 90 days secured by U.S. Treasury obligations, Bankers' Acceptances, and commercial paper maturing and becoming payable within 180 days, obligations of the U.S. government agencies, local government investment pools including MOSIP, or instrumentalities of any maturity as provided by law. The City's funds in the form of cash on deposit or time certificates of deposit are required to be insured or collateralized by authorized investments held in the City's name. Actual investment decisions are made by the Treasurer and the City's fiscal agents.

(a) Interest Rate Risk

The Water Division seeks to minimize its exposure to fair value losses arising from changes in interest rates by selecting investments in adherence to the Investment Policy for the City of St. Louis, Missouri (the Investment Policy). The Investment Policy provides that, to the extent possible, the City shall attempt to match its investments with anticipated cash flow requirements. Unless matched to a specific cash flow, the City will not directly invest in securities or make a time deposit with a stated maturity of more than five years from the date of purchase. The average maturity for collateral provided to the City for deposits in connection with a repurchase agreement shall not exceed five years without the written approval of the Treasurer. In connection with any outstanding bond issue, debt service reserve funds may be invested to a maximum maturity of 15 years and up to 30 years with the written approval of the Treasurer.

(An Enterprise Fund of the City of St. Louis, Missouri)

Notes to the Basic Financial Statements

June 30, 2021

(In thousands)

The Water Division's investments (excluding cash deposits) had the following maturities (in years) on June 30, 2021:

			Less than	
	_	Fair value	1 year	1–5 years
Certificates of deposit	\$	29,434	29,434	_
MOSIP Liquid Series	_	8,042	8,042	
	\$_	37,476	37,476	

(b) Credit Risk

The City's Investment Policy limits the types of securities available for investment to collateralized public deposits, obligations of the U.S. government or its agencies, local government investment pools including MOSIP, Bankers' Acceptances, and commercial paper. Bankers' Acceptances must be rated with the highest short-term credit rating of any two Nationally Recognized Statistical Rating Organizations (NRSROs) at the time of purchase. Investments in commercial paper are limited to issuing corporations that have a total commercial paper program size in excess of \$250,000 and have long-term debt ratings "AA" or better from at least one NRSRO. At June 30, 2021, the Water Division did not have any Bankers' Acceptances or commercial papers in its portfolio.

The Water Division's investment in Money market deposit accounts (Insured Cash Sweep) is FDIC insured and did not require a rating. Investments in MOSIP Liquidity Series were rated AA+, A-1+, and A-1 by Standard and Poor's. The certificates of deposit are collateralized at 103% and did not require a rating.

(c) Custodial Credit Risk

For an investment, custodial credit risk is the risk that, in the event of the failure of a counterparty, the Water Division will not be able to recover the value of the investments or collateral securities that are in the possession of an outside party.

The City's Investment Policy requires that all cash deposits, time certificates of deposit, deposits with listed institutions, and repurchase agreements be covered by adequate pledged collateral. Acceptable collateral includes U.S. Treasury obligations, other interest-bearing securities guaranteed as to principal and interest by the U.S. government or an agency or instrumentality of the U.S. government, bonds of the State of Missouri, or bonds of the City. The market value of the principal and accrued interest of the collateral must equal 103% of the deposits secured, less any amount subject to federal deposit insurance. All City securities and securities pledged as collateral must be held in a segregated account on behalf of the City by an independent third party with whom the City has a current custodial agreement and has been designated by the Treasurer and Funds Committee as eligible to serve in such a capacity.

(An Enterprise Fund of the City of St. Louis, Missouri)

Notes to the Basic Financial Statements

June 30, 2021

(In thousands)

At June 30, 2021, all Water Division investments and all securities pledged as collateral are held by the counterparty's trust department or agent in the City's name.

(d) Concentration of Credit Risk

The City's Investment Policy indicates that in order to reduce overall risks while maintaining market average rates of return, the minimum diversification standards by security type shall be as follows:

	Maximum percentage of portfolio	Maximum maturity
U.S. Treasury securities	100 %	5 years
U.S. government agency obligations	100	5 years
Obligations of the State of Missouri	25	5 years
Collateralized certificates of deposits	50	5 years
Collateralized repurchase agreements	25	90 days
Commercial paper	35	180 days
Bankers' Acceptances	25	180 days

The Water Division does not have a separate investment policy.

At June 30, 2021, the concentration of the Water Division's investments (excluding cash deposits) was as follows:

Certificates of deposit	79 %
MOSIP Liquid Series	21
	100 %

(An Enterprise Fund of the City of St. Louis, Missouri)

Notes to the Basic Financial Statements

June 30, 2021

(In thousands)

(3) Restricted Assets

Cash restricted in accordance with bond provisions and City ordinances at June 30, 2021, is as follows:

Bond funds:	
Waterworks bond fund	\$ 281
Water replacement and improvement account	 750
Total bond funds	1,031
Customer deposits	1,835
Service line maintenance	 857
Total restricted cash	\$ 3,723

Bond fund provisions require that revenues derived from the operation of the Waterworks System be deposited in the Waterworks Revenue Account. From this account, the following allocations are made on the first business day of each month in the following order of priority:

Series 2013 Water Revenue Refunding Bond Funds

- (1) To the unrestricted Waterworks Operations and Maintenance Fund, an amount sufficient to pay the estimated operation and maintenance expenses during the next month.
- (2) To the Waterworks Bond Fund, an amount at least equal to the calculated 1/6 amount of interest that will come due on the next interest payment date, plus an amount at least equal to 1/6 of the aggregate principal amount of bonds that will come due on the next bond maturity date. This account shall be used only for the payment of bond principal and interest, as the same shall become due.
- (3) To the Water Replacement and Improvement Fund, an amount equal to \$25 per month until the account balance aggregates \$750. This account shall be used for making replacements, extensions, and improvements to the Waterworks System, and for the purpose of meeting unforeseen contingencies and emergencies arising in the operation of the Waterworks System of the City.
- (4) The remaining balance in the Waterworks Revenue Fund is deposited into the unrestricted Water Contingent Fund. This money shall be used for paying the cost of the operation, maintenance, and repair of the Waterworks System; paying the cost of extending, improving, or making replacements to the Waterworks System; preventing default in, anticipating payments into, or increasing the amounts in the other accounts; paying any gross receipts tax now or hereafter levied by the City; paying the principal or the interest on any subordinate or junior lien bonds; paying any redemption premium due on the bonds; or any other lawful purpose for use by the Waterworks System.

(An Enterprise Fund of the City of St. Louis, Missouri)

Notes to the Basic Financial Statements

June 30, 2021

(In thousands)

(4) Capital Assets

The following table shows the changes in capital assets for the fiscal year ended June 30, 2021:

	_	Balances June 30, 2020	Additions	Retirements	Transfers	Balances June 30, 2021
Capital assets being depreciated:						
Buildings and structures	\$	43,920			867	44,787
Reservoirs	Ψ	35,352				35,352
Boiler plant equipment		661	57	_	_	718
Pumping equipment		17,741		_	348	18,089
Purification basins and equipment		47,013	_	_	19	47,032
Water mains, lines, and accessories		159,000	2,626	(92)	1,906	163,440
Equipment		19,355	294	(386)	46	19,309
Motor vehicle equipment		13,543	1,007	(829)	_	13,721
	-	<u> </u>	<u> </u>	<u> </u>		· · · · · · · · · · · · · · · · · · ·
Total capital assets being		000 505	0.004	(4.007)	0.400	0.40,4.40
depreciated	-	336,585	3,984	(1,307)	3,186	342,448
Less accumulated depreciation:						
Buildings and structures		(30,403)	(770)	_		(31,173)
Reservoirs		(16,300)	(740)	_	_	(17,040)
Boiler plant equipment		(659)	(5)	_	_	(664)
Pumping equipment		(10,809)	(389)	_	_	(11,198)
Purification basins and equipment		(23,265)	(1,089)	_		(24,354)
Water mains, lines, and accessories		(68,946)	(2,113)	85		(70,974)
Equipment		(18,207)	(732)	385		(18,554)
Motor vehicle equipment	_	(6,726)	(1,271)	776		(7,221)
Total accumulated						
depreciation		(175,315)	(7,109)	1,246	_	(181,178)
doproblation	-	(170,010)	(7,100)	1,210		(101,170)
	_	161,270	(3,125)	(61)	3,186	161,270
Capital assets not being depreciated:						
Land		1,238		_		1,238
Construction in progress		3,220	5,313	_	(3,259)	5,274
	-	-,	5,0.0		(2,200)	
Total capital assets not						
being depreciated	_	4,458	5,313		(3,259)	6,512
	\$	165,728	2,188	(61)	(73)	167,782
	-					

Construction in progress consists primarily of various improvements to the Waterworks System.

(An Enterprise Fund of the City of St. Louis, Missouri)

Notes to the Basic Financial Statements June 30, 2021

(In thousands)

(5) Employees' Retirement System of the City of St. Louis

The Water Division participates in the Employees Retirement System of the City of St. Louis (Employees System), a cost-sharing, multiple-employer public defined benefit pension plan.

(a) Plan Description

All Water Division employees become members of the Employees System upon employment, with the exception of employees hired after attaining age 60.

The Employees System issues a publicly available financial report that includes financial statements and required supplementary information. The Employees System financial statements are prepared using the accrual basis of accounting. That report may be obtained by writing to the Employees Retirement System of the City of St. Louis; 1114 Market Street, Suite 900; St. Louis, Missouri 63101.

The Employees System provides for defined benefit payments for retirement, death, or disability to eligible employees or their beneficiaries based upon creditable service, final average compensation, and a benefit compensation base. Benefits vest to employees covered by the Employees System after the employee has attained five years of creditable service. Employees retire with full retirement benefits after the age of 65 or if the employee's age and creditable service combined equal or exceed 85 years. Employees may retire and receive a reduced benefit after age 60 with five years of creditable service; age 55 with at least 20 years of creditable service; or at any age with 30 years of creditable service. The monthly pension benefits of all retirees or their beneficiaries are adjusted according to the changes in the Consumer Price Index of the U.S. Department of Labor. Increases are limited each year, with total increases to retirees or their beneficiaries limited to 25%.

On June 8, 2000, the Mayor of the City approved an ordinance passed by the Board of Aldermen, authorizing a Deferred Retirement Option Plan (DROP), which became effective January 1, 2001. This plan states that when members reach retirement age, they are allowed to work for five additional years and defer receipt of their retirement allowance. The calculation of average salary for retirement benefits will not include the additional years of service after normal retirement age. The amount that would have been received as retirement benefit is put in a special DROP account monthly. The DROP account will not be adjusted for cost of living increases. The DROP account earns interest at the actuarial valuation rate of return or at the 10-year U.S. Treasury Bond yield as of September 30 for DROP participants enrolling February 1, 2003 and thereafter. After the members completely terminate employment, the member can withdraw amounts from the DROP account in a lump sum or according to a deferred retirement payment plan.

(b) Funding Policy

The Employees System's funding policy provides for periodic employer contributions at actuarially determined rates that, expressed as percentages of annual covered payroll, are sufficient to accumulate assets to pay benefits due. If contributions are necessary, level percentage of payroll employer contribution rates are determined using the projected unit credit actuarial cost method.

(An Enterprise Fund of the City of St. Louis, Missouri)

Notes to the Basic Financial Statements June 30, 2021 (In thousands)

Employer contribution rates are established annually by the Board of Trustees of the Employees System based on an actuarial study. The Board of Trustees established the required employer contributions rate based on active member payroll of 13.19% effective July 2020 through June 2021. The previous contribution rate was 12.26% effective July 2019 through June 2020.

Employees who became members of the Employees System prior to October 14, 1977, and continued to make contributions, may make voluntary contributions to the Employees System equal to 3% of their compensation until the employee's compensation equals the maximum annual taxable earnings under the Federal Social Security Act. Thereafter, employees may contribute 6% of their compensation for the remainder of the calendar year.

The Water Division's contributions to the Employees System for the year ended June 30, 2021 were \$1,674.

(c) Net Pension Liability

The Water Division reported a liability of \$15,115 for its proportionate share of the net pension liability as of June 30, 2021. The net pension liability was measured as of September 30, 2020, and the total pension liability used to calculate the net pension liability was determined by an actuarial valuation as of October 1, 2020. The Water Division's proportion of the net pension liability was based on the Water Division's share of contributions to the Employees System relative to the contributions of all Employees System participating employers. As of September 30, 2020, the Water Division's collective proportion was 5.33%, which was a decrease of 0.01% from its proportion as of September 30, 2019.

The following were some of the significant actuarial assumptions used in the valuation of the Employees System:

Date of actuarial valuation Actuarial cost method Inflation rate	October 1, 2020 Entry age normal 2.50%
Long-term rate of return	7.25%
Projected salary increases	3.00% plus merit component based on employee's years of service
Mortality rates	 Active: 135% of the Pub-2010 General Employee below- median income mortality table for males and 155% for females projected with generational mortality improvements from 2010 using Scale MP-2019 Healthy: 125% of the Pub-2010 General Retiree below-median
	income mortality table for males and 120% females projected with generational mortality improvements from 2010 using Scale MP-2019
	Disabled: 120% of the Pub-2010 Non-Safety Disabled Retiree mortality table for males and 110% females projected with generational mortality improvements from 2010 using Scale MP-2019

(An Enterprise Fund of the City of St. Louis, Missouri)

Notes to the Basic Financial Statements

June 30, 2021

(In thousands)

The actuarial assumptions used in the October 1, 2020, actuarial valuation were based on the results of an actuarial experience study performed in 2015 which reviewed all the economic and demographic assumptions.

The long-term expected rate of return on the Employees System investments was determined using a building-block approach and a forward-looking model in which best estimate ranges of expected future real rates of return (expected returns, net of pension plan investment expense and inflation) are developed for each major asset class. These rates of return are combined to produce the long-term expected rate of return by weighting the expected future real rates of return by the target asset allocation percentage and by adding expected inflation. For each major asset class that is included in the pension plan's target asset allocation as of September 30, 2020, these best estimates are summarized in the following table:

		Long-term
	Target	expected real
Asset class	allocation	rate of return
Large cap	25.00 %	7.27 %
Mid cap	7.50	7.60
Small cap	7.50	7.90
International large cap	12.00	7.47
Emerging markets	3.00	8.10
Bank loans	5.00	6.10
Fixed income	10.00	3.30
International fixed income	5.00	5.80
Core real estate	10.00	6.60
Infrastructure	5.00	7.50
Private equity	5.00	10.80
Hedge funds	5.00	6.70
Total	100.00 %	

The discount rate used to measure the total pension liability was 7.25%. The projection of cash flows used to determine the discount rate assumed that employee contributions will be made at the current contribution rate and that contributions will be made at rates equal to the difference between actuarially determined contribution rates and the employee rate. Based on those assumptions, the pension plan fiduciary net position was projected to be available to make all projected future benefit payments of current active and inactive employees. Therefore, the long-term expected rate of return on pension plan investments was applied to all periods of projected benefit payments to determine the total pension liability. For the October 1, 2020, actuarial valuation, a 7.25% long-term rate of return was

(An Enterprise Fund of the City of St. Louis, Missouri)

Notes to the Basic Financial Statements

June 30, 2021

(In thousands)

used. The sensitivity of the net pension liability to changes in the discount rate for the year ended June 30, 2021 for the Water Division is as follows:

	Discount rate	Net pension liability
1% decrease Current rate	6.25 % \$ 7.25	20,963 15,115 10,138
1% increase	8.25	10,13

Pension Plan Fiduciary Net Position – Detailed information about the pension plan's fiduciary net position is available in the separately issued Employees System financial report.

(d) Pension Expense

For the year ended June 30, 2021, the Water Division recognized pension expense of \$2,353. Annual pension expense consists of service cost, interest, and administrative expenses on the pension liability less employee contributions and projected earnings on pension plan investments. The difference between actual and expected earnings is recorded as a deferred outflow/inflow of resources and recognized in pension expense over a five-year period.

(e) Deferred Outflows/Inflows of Resources Related to Pension

In accordance with GASB Statement No. 68, the Water Division recognizes differences between actual and expected experience with regard to economic or demographic factors, changes of assumptions about future economic or demographic factors, the difference between actual and expected investment returns, changes in proportion, and contributions subsequent to the measurement date as deferred outflows/inflows of resources. At June 30, 2021, the Water Division reported deferred outflow of resources and deferred inflow of resources related to pensions from the following sources as follows:

	_	Deferred outflow of resources	Deferred inflow of resources
Differences between expected and actual experience	\$	237	_
Net difference between projected and actual earnings on			
pension plan investments		2,192	—
Changes in proportion		10	(209)
Assumption changes		1,610	—
Water Division contributions subsequent to the measurement			
date		1,289	
Total	\$	5,338	(209)

(An Enterprise Fund of the City of St. Louis, Missouri)

Notes to the Basic Financial Statements June 30, 2021

(In thousands)

The \$1,289 reported as deferred outflows of resources related to pensions resulting from the Water Division's contributions subsequent to the measurement date will be recognized as a reduction of the net pension liability in the year ending June 30, 2022.

The Water Division recognizes differences between actual and expected investment performance included in deferred outflows/inflows of resources on a straight-line basis over five years. Differences between expected and actual experience on actuarial assumptions are amortized over the average expected remaining service life of the Employee System's employees. The following table summarizes the future recognition of these items:

	Year ended June 30		Amount
2022		\$	1,228
2023			1,746
2024			706
2025			160
		\$	3,840

(f) Pension Funding Project

During fiscal year 2008, the City of St. Louis Municipal Finance Corporation issued \$46,700 in Taxable Leasehold Revenue and Refunding Bonds Series 2007 (Pension Funding Project) to fund the Employees System. While the Water Division is not legally responsible for these bonds, \$3,269 of the proceeds was allocated to the Water Division. A \$2,445 liability is reflected as noncurrent liabilities – other liability to the City of St. Louis, Missouri on the balance sheet and is payable to the City of St. Louis by June 30, 2037. A \$95 liability is reflected in current liabilities – other accrued liabilities and is payable to the City of St. Louis by June 30, 2021.

(6) Change in Noncurrent Liabilities

The following table shows the changes in noncurrent liabilities for the fiscal year ended June 30, 2021:

	_	Balance June 30, 2020	Additions	Reductions	Balance June 30, 2021	Due within one year
Water revenue bonds payable (note 7)	\$	7,194	_	(448)	6,746	458
Net pension liability (note 5)		11,575	3,540	_	15,115	_
Customer deposits		1,609	870	(644)	1,835	_
Other liability due to the City of St. Louis,				. ,		
Missouri (note 5)		2,628	_	(88)	2,540	95
Accrued vacation and sick leave liability	_	3,035	121	(328)	2,828	1,877
Total	\$	26,041	4,531	(1,508)	29,064	2,430

(An Enterprise Fund of the City of St. Louis, Missouri)

Notes to the Basic Financial Statements

June 30, 2021

(In thousands)

(7) Water Revenue Refunding Bonds Payable

Water revenue bonds (direct placement debt) outstanding at June 30, 2021, are payable solely from and secured by, a pledge of net revenues from the operation of the Water Division and are as follows:

Series 2013 Water Revenue Refunding Bonds, 1.56%, drawdown Ioan, payable		
in varying amounts through January 1, 2034	\$	6,746
Less current maturities	_	458
	\$	6,288

(a) Series 2013 Water Revenue Refunding Bonds

In November 2013, the Water Division issued \$9,500 (not to exceed) in Water Revenue Bonds (Series 2013 Bonds) through the Missouri Department of Natural Resources Direct Loan Program. This bond issue is a drawdown loan with a fixed interest rate of 1.56% to fund various projects at the water treatment plants and throughout the distribution system. The final drawdown relating to the program was completed in fiscal year 2017.

Debt service requirements to maturity of the 2013 Series Water Revenue Bonds are as follows:

	 Principal	Interest	Total
Year ending June 30:			
2022	\$ 458	103	561
2023	467	96	563
2024	477	89	566
2025	486	81	567
2026	497	74	571
2027–2034	 4,361	297	4,658
	\$ 6,746	740	7,486

Principal and Interest payments are due semiannually on January 1 and July 1.

(8) Transactions with the City

During the fiscal year ended June 30, 2021, the City charged the Water Division \$2,614 for services rendered by various City departments. This amount is included in the Water Division's operating expenses as interfund services used. At June 30, 2021, \$793 was due to the City for services rendered. The Water Division also furnishes water to the fire department, parks department, and most other departments at no charge; while the related cost of all of the water cannot be determined since most of the water provided is not metered, those City buildings that are metered used \$748 worth of service for the year ended June 30, 2021. No reduction from the amount the Water Division owed to the City for services rendered was allowed

(An Enterprise Fund of the City of St. Louis, Missouri)

Notes to the Basic Financial Statements

June 30, 2021

(In thousands)

for this water service provided by the Water Division to the City. At June 30, 2021, the Water Division owed \$3,531 to the City for activities relating to refuse.

In addition, throughout the year, the Collector of Revenue of the City of St. Louis, Missouri (the Collector) deducts a 4% gross receipts charge from collections made on behalf of the Water Division. At June 30, 2021, \$680 was due to the City. Each year, the Collector computes actual costs incurred relating to services that it provided to the Water Division and refunds any excess deduction. During the year ended June 30, 2021, the Water Division paid \$916 net of refunds to the Collector for services rendered.

The Water Division also pays a 6% tax on monthly gross receipts, which is applicable to all public utilities. During the year ended June 30, 2021, the Water Division recorded amounts transferred to the City of \$2,960. This amount is reflected as transfers to the City in the accompanying basic financial statements. No payment in lieu of property taxes is made. At June 30, 2021, \$299 was due to the City for gross receipts tax. At June 30, 2021, the Water Division recorded a Due from the City in the amount of \$662 related to timing differences of year-end activity.

(9) Contingencies

The Water Division has identified certain of its structures as having asbestos in place. As part of its continuing process of upgrading facilities, the costs for removal of the asbestos material and restoration or replacement of the affected areas are being included in budgets for capital projects. No mandatory time requirement is in effect. The removal plan would be accelerated by changes in plans for remodeling, if any.

As of June 30, 2021, pending litigation of \$1,519, which the City Counselor's office has determined is probable that a loss contingency will be incurred, has been accrued within the basic financial statements. There is an aggregate of general liability claims outstanding of \$761, which the City Counselor's office has determined there is a reasonable possibility that a loss contingency may be incurred but no accrual has been made within the basic financial statements because the losses are not probable.

At June 30, 2021, the Water Division has \$1,511 in gain contingencies related to damages caused by others to Water Division properties that are not reflected within the basic financial statements because such transactions may not be recognized as revenue prior to realization.

(10) Risk Management

The Water Division is exposed to various risks of loss related to torts; theft of, damage to, and destruction of assets; errors and omissions; injuries to employees; and natural disasters. The Water Division participates in the Public Facilities Protection Corporation (PFPC), an internal service fund of the City. The purpose of PFPC is to account for risks in which the City is self-insured, primarily workers' compensation, unemployment benefits, certain general liability, and various other claims and legal actions. All self-insured workers' compensation claims liabilities and payments are recorded in PFPC. The Water Division reimburses PFPC for workers' compensation claims on a cost-reimbursement basis. At June 30, 2021, the Water Division owed the PFPC \$2,924 for unreimbursed workers' compensation claims and is included in Due to City of St. Louis, Missouri on the balance sheet.

(An Enterprise Fund of the City of St. Louis, Missouri)

Notes to the Basic Financial Statements

June 30, 2021

(In thousands)

(11) Wholesale Water Contracts

The Water Division has entered into contracts for the sale of water to the following parties: the cities of St. Charles, Missouri and St. Peters, Missouri; the Missouri American Water Company (the Company); and the Public Water Supply District No. 2 of St. Charles County, Missouri. The parties have agreed to pay for water at a rate based on certain costs incurred at the Howard Bend Water Treatment Plant.

Additionally, the Water Division and the Company have amended their agreement whereby the Company has agreed to purchase a minimum quantity of water per month from the Water Division. The Water Division renewed this contract, which became effective in December 2015 and will expire in 2045.

(12) Pledged Revenue

The Water Division has pledged specific revenue streams to secure the repayment of the Series 2013 Bonds. The following table lists those revenues along with the purpose of the debt, the term of the commitment, the approximate proportion of the pledged revenue to revenue collected of the revenue stream as estimated at June 30, 2021, the current fiscal year principal and interest on the debt and the amount of pledged revenue earned during the current fiscal year:

Type of revenue pledged	General purpose for debt	Term of pledged commitment	Proportion of pledged revenue to revenue collected	Principal and interest for the year ended June 30, 2021	Revenue recognized for the year ended June 30, 2021
All Water Division revenues	Funding of various water division infrastructures	Through 2034	1.0 % \$	558	\$ 51,545

As of June 30, 2021, the remaining principal and interest requirement is \$7,486 payable through January 2034 (fiscal year 2034). The proportion of pledged revenue to revenue collected is estimated at 1% at June 30, 2021.

(13) Subsequent Events

On March 11, 2020, the World Health Organization declared Coronavirus (COVID-19) a pandemic. The continued spread of COVID-19, or any similar outbreaks in the future, may adversely impact the local, regional, national and global economies. With the need of constant hand washing, cleaning and disinfecting to help mitigate the spread of COVID-19, the Water Division continues its commitment to provide customers with plentiful supply of the highest quality water possible.

In October 2021, a consulting engineer engaged by the Water Division completed a water rate study for the purpose of determining net revenues for the next succeeding two-year period.

OTHER INFORMATION – UNAUDITED

Schedule 1

WATER DIVISION OF THE CITY OF ST. LOUIS, MISSOURI

(An Enterprise Fund of the City of St. Louis, Missouri)

Detailed Schedule of Certain Operating Expenses - Unaudited

Year ended June 30, 2021

(In thousands)

Supply and purification:	
Salaries and wages	\$ 4,343
Support services	2,015
Other services	1,519
Materials and supplies	434
Depreciation	72
Chemicals	 7,384
	15,767
Less amounts capitalized or allocated to other accounts	
Total supply and purification	\$ 15,767
Transmission and distribution:	
Salaries and wages	\$ 7,888
Support services	598
Other services	3,867
Materials and supplies	3,325
Depreciation	 890
	16,568
Less amounts capitalized or allocated to other accounts	 (4,893)
Total transmission and distribution	\$ 11,675
Power and pumping:	
Salaries and wages	\$ 2,180
Support services	1,623
Other services	1,301
Materials and supplies	144
Depreciation	14
Purchased power	 3,149
	8,411
Less amounts capitalized or allocated to other accounts	
Total power and pumping	\$ 8,411

Schedule 1

WATER DIVISION OF THE CITY OF ST. LOUIS, MISSOURI

(An Enterprise Fund of the City of St. Louis, Missouri)

Detailed Schedule of Certain Operating Expenses - Unaudited

Year ended June 30, 2021

(In thousands)

Administrative and general:		
Salaries and wages	\$	1,801
Support services		147
Other services		2,209
Materials and supplies		110
Depreciation		3
Bad debt expense	-	1,602
		5,872
Less amounts allocated to other accounts	-	(2)
Total administrative and general	\$	5,870
Customer accounting:		
Salaries and wages	\$	1,183
Support services		311
Other services		63
Materials and supplies		55
Depreciation	-	35
		1,647
Less amounts capitalized or allocated to other accounts	-	
Total customer accounting	\$ _	1,647

See accompanying independent auditors' report.

Schedule 2

WATER DIVISION OF THE CITY OF ST. LOUIS, MISSOURI

(An Enterprise Fund of the City of St. Louis, Missouri)

Schedule of Costs for Howard Bend Water Sales - Unaudited

Year ended June 30, 2021

(In thousands)

I.	Direct Costs of Supply and Purification – Howard Bend Labor Chemicals Support services Other materials and services	\$ 2,022 2,436 608 829
		\$ 5,895
II.	Direct Costs of Power and Pumping – Howard Bend Power Labor Support services Other materials and services	\$ 1,272 505 325 591
		\$ 2,693
III.	General Office Expenses – Power and Pumping	\$ 813
IV.	General Office Expenses – Supply and Purification	\$ 746
V.	Reservoir Maintenance	\$ 42
VI.	Administration and Finance Costs City services Labor Other services and miscellaneous Support services	\$ 1,206 1,801 2,322 147
		\$ 5,476
VII.	Specified Labor Costs Transmission and distribution Supply and purification Power and pumping Customer accounting	\$ 7,888 4,343 2,180 1,183 15,594

Note: The Water Division of the City of St. Louis, Missouri, has entered into contracts for the sale of water to the following parties: the cities of St. Charles, Missouri, and St. Peters, Missouri, the Missouri American Water Company and the Public Water Supply District No. 2 of St. Charles County, Missouri. Under the terms of these agreement, the parties have agreed to pay for water at a rate based on certain costs incurred by the Water Division as its Howard Bend Water Treatment Plant. This information is presented in accordance with the requirements of the contracts and is included for use by the parties in determining water rates charged.

See accompanying independent auditors' report.